GMT MONTHLY MEMBERSHIP PROGRESS REPORT

Results as of: 6/30/2018

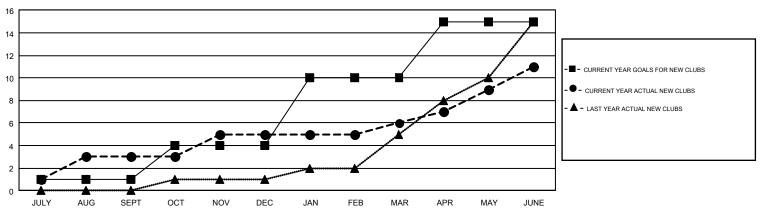
GMT Constitutional Area 4, Group C

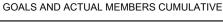
GMT: MIKLOS HORVATH

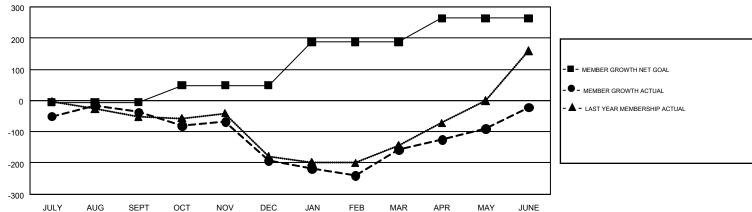
REPORT DOES NOT INCLUDE CLUBS IN UNDISTRICTED AREAS.

Clubs				Members				
	RESULTS FO	R 2017-2018		RESULTS FOR 2017-2018				
QUARTER	NEW CLUB GOAL	NEW CLUBS	DROPPED CLUBS	QUARTER	MEMBER GROWTH NET GOAL	MEMBER GROWTH ACTUAL	DROPPED MEMBERS ACTUAL (including transfers)	
JULY/AUG/SEPT	1	3	2	JULY/AUG/SEPT	-6	155	185	
OCT/NOV/DEC	3	2	4	OCT/NOV/DEC	55	131	281	
JAN/FEB/MAR	6	1	2	JAN/FEB/MAR	139	218	170	
APR/MAY/JUNE	5	5	1	APR/MAY/JUNE	76	527	385	

GOALS AND ACTUAL NEW CLUBS CUMULATIVE







DROPPED CLUBS: 9		227 CLUBS OF 428 ADDED 1 OR MORE NEW MEMBERS	GENDER DISTRIBUTION MALE 5,136 (59.25%)		
DROPPED MEMBERS			FEMALE	3,533 (40.75%)	
DECEASED CLUB CANCELLED OTHER	26 71 923	CLICK HERE FOR CUMULATIVE MEMBERSHIP DATA	TOTAL FAMILY UNIT MEMBERS FAMILY MEMBERS PAYING HALF DUES		0
TOTAL	1,020				